## **3** Dimension Reduction Methods

So far we have controlled variance in two ways:

We now explore a class of approaches that

We refer to these techniques as *dimension reduction* methods.

The term dimension reduction comes from the fact that this approach reduces the problem of estimating p + 1 coefficients to the problem of estimating M + 1 coefficients where M < p.

Dimension reduction serves to constrain  $\beta_j$ , since now they must take a particular form.

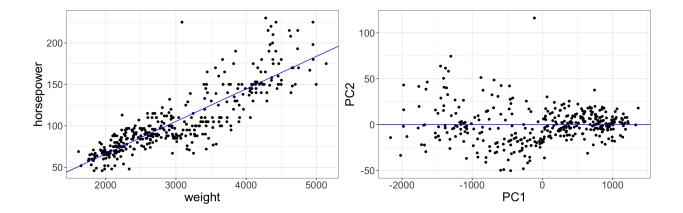
All dimension reduction methods work in two steps.

### **3.1** Principle Component Regression

*Principal Components Analysis (PCA)* is a popular approach for deriving a low-dimensional set of features from a large set of variables.

The *first principal component* directions of the data is that along which the obervations vary the most.

We can construct up to p principal components, where the 2nd principal component is a linear combination of the variables that are uncorrelated to the first principal component and has the largest variance subject to this constraint.



#### 3.1 Principle Component Regres...

The Principal Components Regression approach (PCR) involves

1.

2.

Key idea:

In other words, we assume that the directions in which  $X_1, \ldots, X_p$  show the most variation are the directions that are associated with Y.

How to choose M, the number of components?

Note: PCR is not feature selection!

### **3.2** Partial Least Squares

The PCR approach involved identifying linear combinations that best represent the predictors  $X_1, \ldots, X_p$ .

Consequently, PCR suffers from a drawback

Alternatively, partial least squares (PLS) is a supervised version.

Roughly speaking, the PLS approach attempts to find directions that help explain both the reponse and the predictors.

The first PLS direction is computed,

To identify the second PLS direction,

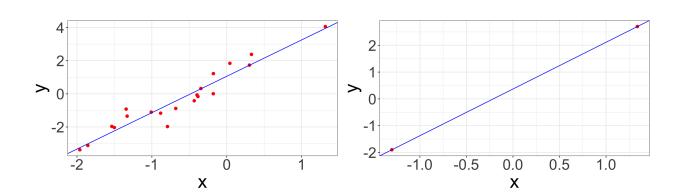
As with PCR, the number of partial least squares directions is chosen as a tuning parameter.

# **4** Considerations in High Dimensions

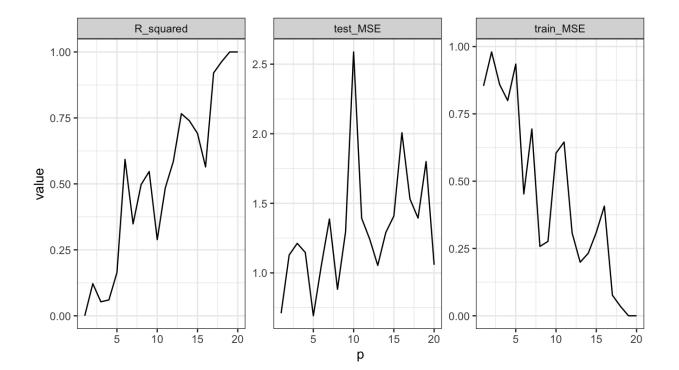
Most traditional statistical techniques for regression and classification are intendend for the low-dimensional setting.

In the past 25 years, new technologies have changed the way that data are collected in many fields. It is not commonplace to collect an almost unlimited number of feature measurements.

Data sets containing more features than observations are often referred to as *high-dimensional*.



#### What can go wrong in high dimensions?



Many of the methds that we've seen for fitting *less flexible* models work well in the high-dimension setting.

1. 2.

3.

When we perform the lasso, ridge regression, or other regression procedures in the highdimensional setting, we must be careful how we report our results.