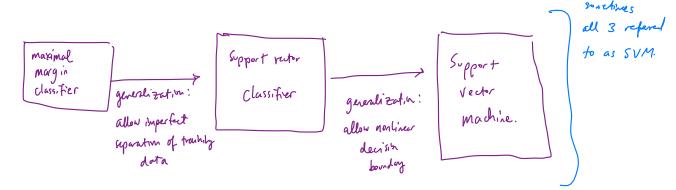
Chapter 9: Support Vector Machines

~ categorical response Y

The *support vector machine* is an approach for classification that was developed in the computer science community in the 1990s and has grown in popularity.

```
SVMs perform well in a variety of subhys
often considered one of The best "out of the box" classifiers
```

The support vector machine is a generalization of a simple and intuitive classifier called the *maximal margin classifier*.



Support vector machines are intended for binary classification, but there are extensions for more than two classes.

Cotegorical response w/ only 2 classes.



Credit: https://dilbert.com/strip/2013-02-02

taked on a hyperplane seporator

1 Maximal Margin Classifier restersion of encliden space.

In *p*-dimensional space, a *hyperplane* is a flat affine subspace of dimension p-1.

The mathematical definition of a hyperplane is quite simple, parmeters

In 2 dimensions, a hyperplane is defined by $\underline{\beta}_0 + \underline{\beta}_1 \times_1 + \underline{\beta}_2 \times_2 = 0$ i.e. any $\chi = (\chi_1, \chi_2)$ for which this equation holds lies on the hyperplane.

This can be easily extended to the *p*-dimensional setting.

for
$$\beta_{1}X_{1} + ... + \beta_{p}X_{p} = 0$$
 defines a p-dim hyperplane.
i.e. any $\chi = (\chi_{1},..,\chi_{p})$ for which this equation holds hier on the hyperplane.

We can think of a hyperplane as dividing *p*-dimensional space into two halves.

If
$$\beta_0 + \beta_1 \chi_1 + ... + \beta_p \chi_p > 0$$
 then χ lies on the other side of the hyperplace.
 $\beta_0 + \beta_1 \chi_1 + ... + \beta_p \chi_p < 0$ then χ lies on the other side of the hyperplace.

You can determine which side of the hyper plane by just determining the sign of Bot Bix, t... + Boxo

1.1 Classificaton Using a Separating Hyperplane

Suppose that we have a $n \times p$ data matrix \boldsymbol{X} that consists of n training observations in p-dimensional space.

$$\mathcal{X}_{l} = \begin{pmatrix} \mathcal{X}_{ll} \\ \vdots \\ \mathcal{X}_{lp} \end{pmatrix} \dots \mathcal{X}_{n} = \begin{pmatrix} \mathcal{X}_{nl} \\ \vdots \\ \mathcal{X}_{np} \end{pmatrix}$$
Training observations

and that these observations fall into two classes.

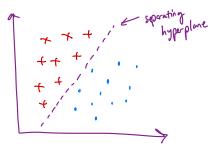
We also have a test observation.

p-rector of observed features

$$\chi^* = (\chi^*_1, ..., \chi^*_p)^T$$

Our Goal: Develop a classifier based on training data that will correctly classifier based on feature measurements.

Suppose it is possible to construct a hyperplane that separates the training observations perfectly according to their class labels.



Then a separating hyperplane has the property that

$$\beta_{0} + \beta_{i} x_{i_{1}} + \dots + \beta_{p} x_{i_{p}} > 0 \quad if \quad y_{i} = 1 \quad ond$$

$$\beta_{0} + \beta_{i} x_{i_{1}} + \dots + \beta_{p} x_{i_{p}} < 0 \quad if \quad y_{i}^{*} = -1$$

$$\longleftrightarrow$$

$$y_{i} \left(\beta_{0} + \beta_{i} x_{i_{1}} + \dots + \beta_{p} x_{i_{p}}\right) > 0 \quad \forall \quad i = 1, \dots, 2$$

If a separating hyperplane exists, we can use it to construct a very natural classifier:

atest observation is assigned a class depuding on which side of the hyperplace it is located.

h

That is, we classify the test observation x^* based on the sign of $f(x^*) = \beta_0 + \beta_1 x_1^* + \cdots + \beta_p x_p^*$.

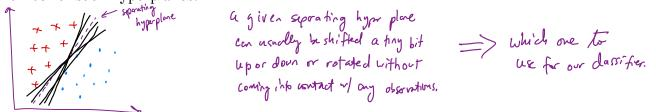
if $f(x^*) = 0$ assign $x^* = c \cos 1$. if $f(x^*) < 0$ assign $x^* = c \cos 1$.

We can also use the magnitude of $f(x^*)$.

Note: a classifier band on a separative hyperplane leads the a linear decision boundary.

1.2 Maximal Margin Classifier

If our data cab we perfectly separated using a hyperplane, then there will exist an infinite number of such hyperplanes.



A natural choice for which hyperplane to use is the *maximal margin hyperplane* (aka the *optimal separating hyperplane*), which is the hyperplane that is farthest from the training observations.

We can then classify a test observation based on which side of the maximal margin hyperplane it lies – this is the *maximal margin classifier*. We now need to consider the task of constructing the maximal margin hyperplane based on a set of n training observations and associated class labels.

The maximal margin hyperplane is the solution to the optimization problem

This problem can be solved efficiently, but the details are outside the scope of this course.

What happens when no separating hyperplane exists?

2 Support Vector Classifiers

•

It's not always possible to separate training observations by a hyperplane. In fact, even if we can use a hyperplane to perfectly separate our training observations, it may not be desirable.

We might be willing to consider a classifier based on a hyperplane that does *not perfectly* separate the two classes in the interest of

The *support vector classifier* does this by finding the largest possible margin between classes, but allowing some points to be on the "wrong" side of the margin, or even on the "wrong" side of the hyperplane.

The support vector classifier xlassifies a test observation depending on which side of the hyperplane it lies. The hyperplane is chosen to correctly separate **most** of the training observations.

Once we have solved this optimization problem, we classify x^* as before by determining which side of the hyperplane it lies.

 ϵ_i

C

The optimization problem has a very interesting property.

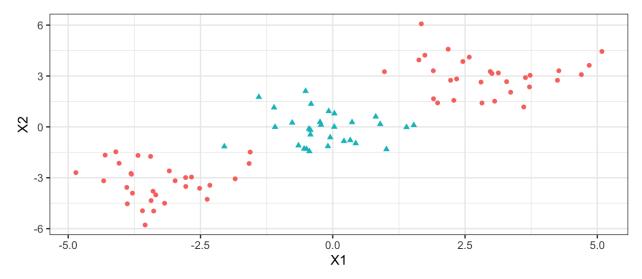
Observations that lie directly on the margin or on the wrong side of the margin are called *support vectors*.

The fact that only support vectors affect the classifier is in line with our assertion that C controls the bias-variance tradeoff.

Because the support vector classifier's decision rule is based only on a potentially small subset of the training observations means that it is robust to the behavior of observations far away from the hyperplane.

3 Support Vector Machines

The support vector classifier is a natural approach for classification in the two-class setting...



We've seen ways to handle non-linear classification boundaries before.

In the case of the support vector classifier, we could address the problem of possible nonlinear boundaries between classes by enlarging the feature space.

Then our optimization problem would become

The *support vector machine* allows us to enlarge the feature space used by the support classifier in a way that leads to efficient computation.

It turns out that the solution to the support vector classification optimization problem involves only *inner products* of the observations (instead of the observations themselves).

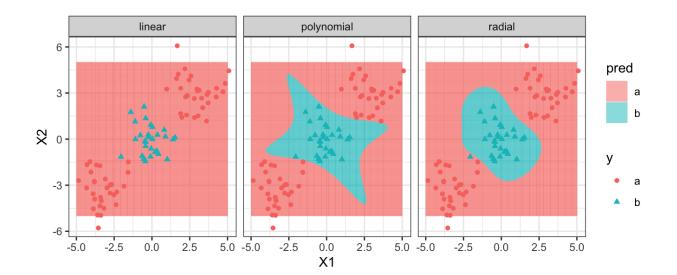
It can be shown that

•

•

•

Now suppose every time the inner product shows up in the SVM representation above, we replaced it with a generalization.



4 SVMs with More than Two Classes

So far we have been limited to the case of binary classification. How can we exted SVMs to the more general case with some arbitrary number of classes?

Suppose we would like to perform classification using SVMs and there are K > 2 classes.

One-Versus-One

One-Versus-All